


# Floor Marking Identification Essentials



www.accuformNMC.com FL - 800.237.1001 RI - 800.453.2727







# **Crosswalk & Pedestrian Safety Tips**

Pedestrian safety is crucial in large facilities such as warehouses, manufacturing plants, and distribution centers, where heavy machinery and vehicles are often in operation. Here are the top ten safety tips for pedestrian and crosswalk safety in these environments:

#### Use Crosswalks

Always use marked crosswalks and pedestrian lanes when available. Wait for the signal or a clear indication that it's safe to cross.

## Stay Alert

Before stepping into a crosswalk or walkway, look in all directions for potential hazards. Don't assume that equipment operators will stop automatically, and don't assume that they can see you.

3

#### **Obey Signs & Signals**

Signs and signals may be hung from overhead or applied to the floor. Always follow posted instructions to avoid collision and potential injury.

4

#### **Stay Clear of Loading Zones**

Avoid walking near loading docks and loading zones where trucks and forklifts are active. These areas can be particularly hazardous.

#### **Communicate with Operators**

If necessary, use hand signals or gestures to communicate with equipment operators to indicate your intentions. Be clear and visible.

### **6** Know the Rules

Familiarize yourself with the facility's safety rules and guidelines for pedestrians. Follow all posted signs, signals, and instructions.

### **7** Use Designated Walkways

Stick to designated pedestrian walkways and pathways. Avoid walking in areas where vehicles and machinery are operating.

# Wear High-Visibility Clothing

Wear high-visibility clothing, such as reflective vests or jackets, especially if working in low-light conditions or areas with limited visibility.

#### **Avoid Distractions**

Pay close attention to your surroundings. Do not use headphones or mobile phones while walking in the facility.

#### 10

#### Make Eye Contact

When crossing paths with operators, try to make eye contact to ensure they see you and are aware of your presence.

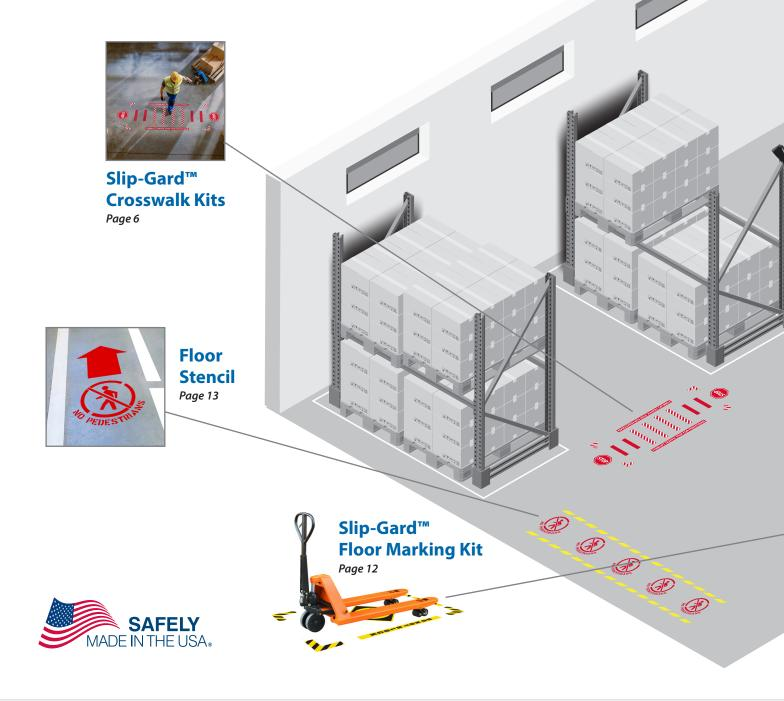


Remember that safety is everyone's responsibility, and both pedestrians and operators should be vigilant and cautious. It's crucial to promote a culture of safety and awareness to prevent accidents and injuries.

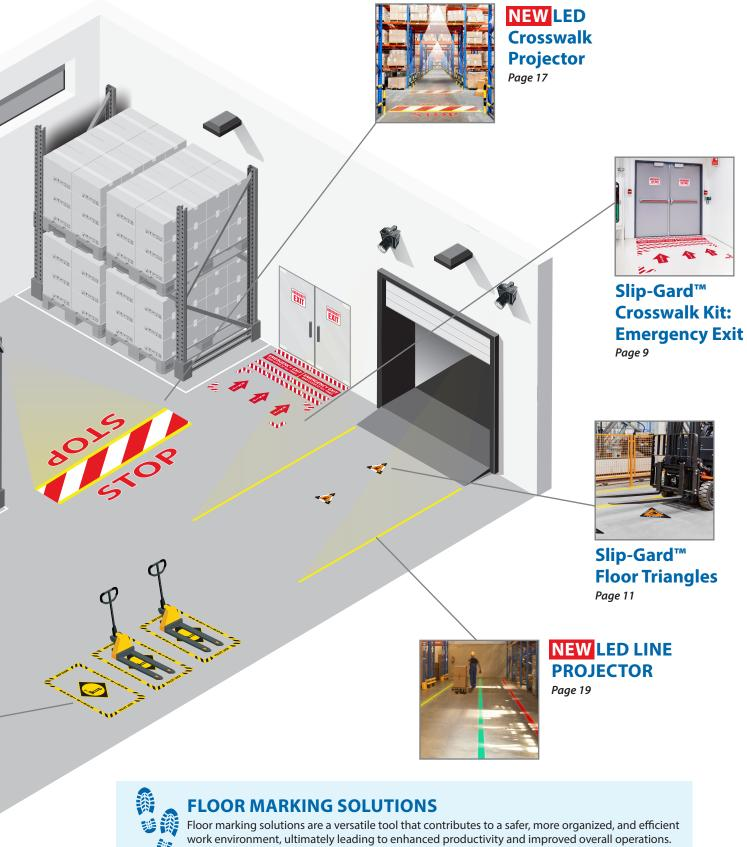


# **Crosswalk & Pedestrian Safety Floor Marking Solutions**

AccuformNMC's floor marking solutions serve an endless variety of settings, including industrial, commercial, healthcare, and education. They convey important information, organize spaces, enhance safety, and improve operational efficiency. Here are some common use cases and applications:











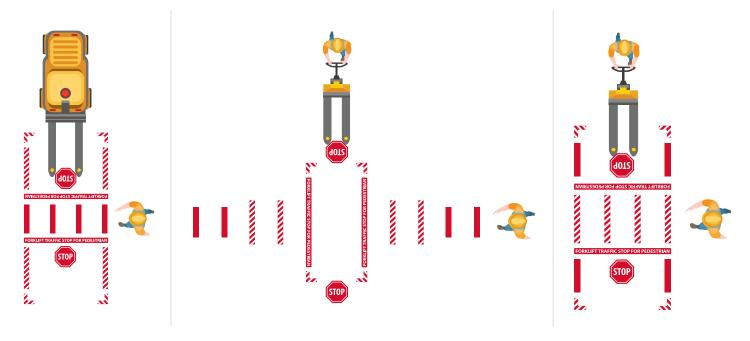
# **NEW** Slip-Gard<sup>™</sup> Crosswalk Kits

Clearly marked crosswalks and walkways play a critical role in workplace safety by better controlling traffic flow. Avoid collision and injury by providing clear, visual direction and instruction for workers and equipment operators of forklifts, pallet jacks, stackers, and other industrial vehicles.

- Ideal for use in distribution & fulfillment centers, manufacturing operations, and other industrial settings.
- Material: Slip-Gard<sup>™</sup> Vinyl with strong adhesive backing pebble textured, slipresistant protective overlaminate.
- Kits include a variety of shapes for layout in any configuration and ships on a 24" x 48" sheet.
- Size of crosswalk/walkway varies based on layout. Each kit covers an area ranging from 3' wide up to 12' in length.
- Installation: Cut and place shapes in desired layout before removing adhesive backing, mark floor as needed. Apply to clean, smooth surface for best results.



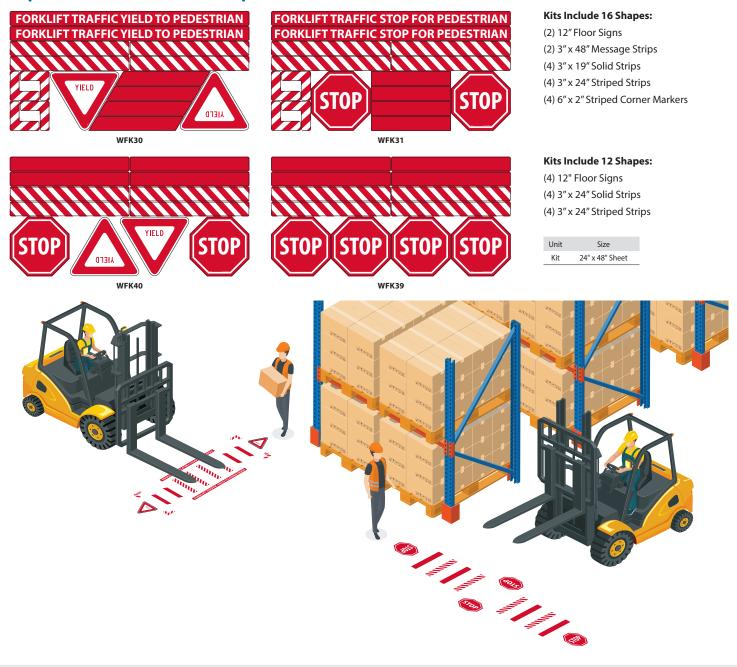
### **Configurations for any Application!**




6

		E.	
	-		
6			
4			
STOP			

#### Slip-Gard<sup>™</sup> Crosswalk Kits: Stop & Yield







#### Slip-Gard<sup>™</sup> Crosswalk Kits: Pedestrian & Forklift



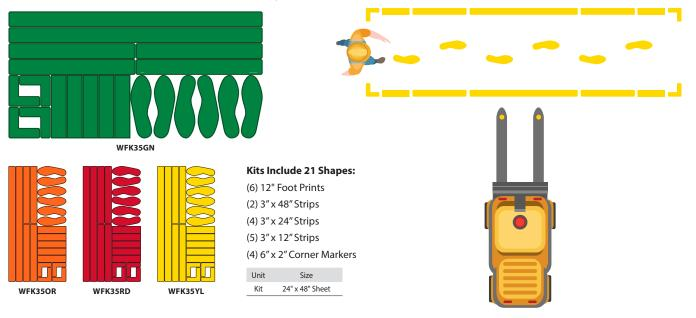







Kits Include 16 Shapes: (2) 12" Floor Signs (2) 3" x 48" Message Strips (4) 3" x 19" Solid Strips (4) 3" x 24" Striped Strips (4) 6" x 2" Striped Corner Markers Unit Size Kit 24" x 48" Sheet


#### Slip-Gard<sup>™</sup> Crosswalk Kits: Walkway







#### Slip-Gard<sup>™</sup> Crosswalk Kits: Directional Arrows









#### Slip-Gard<sup>™</sup> Crosswalk Strips

Create your own crosswalk with Slip-Gard Crosswalk Strips. With a variety of messages and colors you can create a safe pathway that is suitable for your facility. Made of Slip-Gard Vinyl with strong adhesive backing, and pebble textured, slip-resistant protective overlaminate.

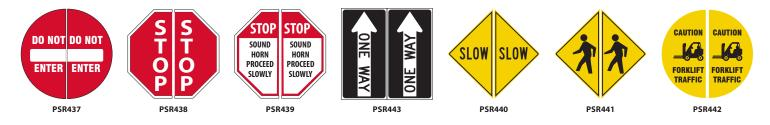
Unit Size Each 3" x 48'




#### Slip-Gard<sup>™</sup> Floor Sign Sets

Designed to promote traffic flow in congested areas. They an be used together as a single sign or individually to promote the proper flow of traffic in multiple locations. Made of Slip-Gard Vinyl with strong adhesive backing, and pebble textured, slip-resistant protective overlaminate.

Unit Size Set 17" x 8.5" Each Panel







#### Slip-Gard<sup>™</sup> Floor Signs

Made of Slip-Gard Vinyl with strong adhesive backing, and pebble textured, slip-resistant protective overlaminate.





Unit

Size




#### Slip-Gard<sup>™</sup> Floor Marking Kits

Pressure-sensitive, adhesive vinylFeatures non-slip, textured overlaminate

Pre-cut floor sign kits help keep areas in front of fire extinguishers, electrical panels, emergency showers/eyewash stations, and any other equipment free and clear of obstructions. They can also be used to designate areas where equipment, waste, and materials should be stored. • Includes eight piece pre-cut border and 12" x 12" diamond floor sign

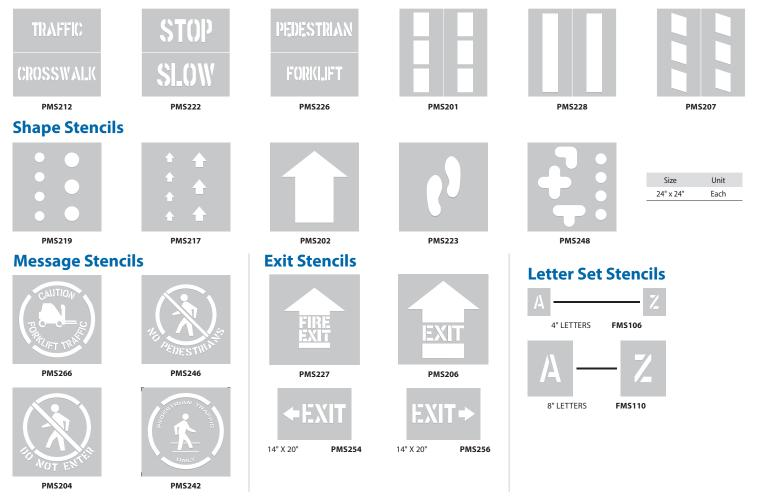
Unit Size Kit 16" x 24" Sheet

- **KEEP CLEAR KEEP CLEAR** KEEP CLEA Ŵ DO NO BLOC ORK IN PROGRESS CRAPS AREA LLET JACK WFK22 WFK21 WFK13 WFK09 WFK20 WFK23 KEEP CLEAR KEEP CLEAR KEEP CLEAR KEEP CLEAR KEEP CLEAR KEEP CLEAR DO NO FX( BLOCK **KEEP CLEAR** EYE WFK07 WFK08 WFK05 WFK01 WFK02 WFK06 **Configurable in any space!**
- 12 ACCUFORMAMC



#### **Crosswalk & Walkway Stencils**

Floor Marking Stencils provide the means to paint a message and symbol over and over again on floors and walls. Stencils are made of polyethylene plastic - to withstand rough handling. They are made to last and are easy to clean - after paint has dried, roll the stencil to flake off excess paint.







# TOUGH-MARK"

#### **Heavy-Duty Floor Strips & Shapes**

- Made with 55-mil thick polyethylene with an aggressive polypropylene adhesive backing
- Beveled edges reduce tears and lifts from pallet dragging
- Edge to edge adhesive backing forms a solid bond, eliminating liquid from seeping underneath

**Quad Corner** 


			Part No.	Color	Size	Unit
			PTP202GN	GREEN	2" x 48"	10/PK
2" x 48"	PTP202YL		PTP202RD	RED	2" x 48"	10/PK
		-	PTP202YL	YELLOW	2" x 48"	10/PK
		-				
			Part No.	Color	Size	Unit
			PTP203GN	GREEN	3" x 48"	10/PK
			PTP203RD	RED	3" x 48"	10/PK
3" x 48"	PTP203RD		PTP203YL	YELLOW	3" x 48	10/PK
X +0	111205110	-				
			Part No.	Color	Size	Unit
			PTP204GN	GREEN	4" x 48"	10/PK
			PTP204RD	RED	4" x 48"	10/PK
			PTP204YL	YELLOW	4" x 48"	10/PK

4" x 48"

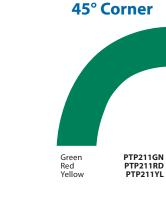
PTP204GN

Green

Red Yellow



#### **Round Corner**





Green

Red Yellow PTP212GN PTP212RD PTP212YL

For more safety identification solutions, contact your distributor or visit AccuformNMC.com

PTP206GN PTP206RD PTP206YL



TOUGH-MARK"	Heavy-Duty Message Strip Sub-surface print keeps your messages prote even in the harshest environments.	
		STAGING AREA
2" x 48" <b>PTP213</b> 3" x 48" <b>PTP210</b> 4" x	x 48" <b>PTP226</b> 2" x 48"	PTP216 3" x 48" PTP222 4" x 48" PTP229
		RESTRICTED AREA
2" x 48" <b>PTP214</b> 3" x 48" <b>PTP220</b> 4" x	x 48" <b>PTP227</b> 2" x 48"	PTP217 3" x 48" PTP223 4" x 48" PTP230
<b>A</b> CAUTION DO NOT E	ENTER 🔺	KEEP CLEAR
2" x 48" <b>PTP234</b> 3" x 48" <b>PTP209</b> 4" x	x 48" <b>PTP233</b> 2" x 48"	PTP218 3" x 48" PTP224 4" x 48" PTP231







#### **LED Virtual Sign Projector**

Transform old floor signs with LED Virtual Signs!

- 40W Projector
- · Remote control & mounting kit included
- · Projected Image can rotate or hold in one position
- IP65 rated





For more safety identification solutions, contact your distributor or visit AccuformNMC.com



#### **NEW** LED Crosswalk Projectors

LED Crosswalk projectors include a range of benefits to enhance pedestrian safety, improve traffic flow, and contribute to a safer environment.

- Brighter and more distinct than alternative solutions for better contrast against surface
- · Withstands wear and tear better than painted lines
- Two different style crosswalks available: Style 1 STOP (red, white & yellow)
- Style 2 CAUTION (green, white & yellow)
- Select your ideal mounting height from our predetermined options tailored to your facility's requirements and we'll handle everything, ensuring a reliable and bright 3-foot by 10-foot projection every time.
- 200W LED Crosswalk Projector is made of heavy duty cast aluminum.
- Over 40000-hour (4.5 to 5-year) life cycle
- Plug and Play operation with 6' cord
- IP65 rated
- Equipped with mounting hardware
- Compatible with our plug and play motion sensor, part number VPL3MS (sold separately)



Unit Dimensions

10' x 3' Crosswalk

Each

VPL 302

### 10-ft x 3-ft Crosswalk

Provides a Consistent Level of Brightness Regardless of Mounting Height.

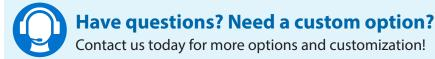


**Projection Diagram** 

#### **Installation Height**

Installation height required at time of quote/order. Height range is 20-FT to 40-FT







20-40' Mounting Height





#### **Laser Line Projector**

Laser line projectors excel in applications that need precise alignment or positioning, particularly in the creation of pallet assembly areas and receiving docks.

- Project a laser line along the floor surface to guide forklift drivers to the precise unloading location for pallets.
- Each projector casts a single line that can measure up to 36-ft.
- Includes adjustable covers at the lens to shorten laser line lengths if needed.
- Average projector lifespan approximately 9600 hrs. (2.5 years)
- Mounting height should not exceed 15-ft

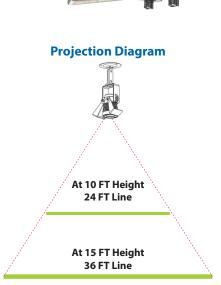
#### Precision, Laser Sharpness

Providing superior contrast against surfaces

Unit Each



VPL122



**To Calculate Line Projection Length:** Mounting Height (in feet) x 2.4 = Approximate Line Length Line width is slightly wider on higher mounting height. Example: 15-ft mounting height = 36-ft long line, at 1/2" wide





Higher Installation,

More Colors & Better Clarity!

#### **NEW LED Line Projectors**

Utilize LED line projectors to create walkways and crosswalks in any facility and enhance safety, promote efficiency, allow real-time adaptability, offer a cost-effective solution, comply with regulations, and prevent accidents and injuries.

- 100W LED Line Projectors are a NEW and more cost-effective solution, that offers more color choices. (Green, Red & Yellow)
- Over 40000-hour (4.5 to 5-year) life cycle
- Higher installation capabilities (15' 30' installation height)
- Longer linear footage projections (anywhere from 12' 27')
- Wider line projections (3" 6" widths)
- Exceeds OSHA recommended line widths (2"-4")
- Projector is designed for bright warehouse environments
- Low temperature range is effective in freezers and sub-zero facilities (-13°F to 104°F)

Unit • 1 Year warranty offers added reassurance Each · Easy install plug & play with mounting hardware included **Projection Diagram** Line Dimensions VPL300GN VPL300RD VPL300YL 15-FT - Installation Height 12-FT - Length 20-FT - Installation Height

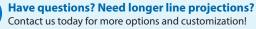


#### Motion Sensor

Detects nearby movement and alerts projector to trigger warning messages, graphics or crosswalks. Compatible with all our projector series, prevents overexposure, and extends projector lifespan.

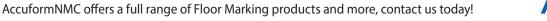
Easy to install - Connect projector to sensor box, position sensor box, customize sensitivity, set projection duration.

22-FT - Length 30-FT - Installation Height 27-FT - Length



17-FT - Length

25-FT - Installation Heigh





# YOUR LOGO HERE UNLIMITED OPTIONS

LIF7

# **Custom ... Because Your Facility is Unique**

Customizing your safety identification products help keep your company top of mind with your employees and customers while reinforcing your commitment to safety.

Whether you need a custom message, a personalized design with original imagery and logos, or require a unique shape or size, turn to the Custom Experts<sup>™</sup> at AccuformNMC to help your message shine through.

Cu<u>stomize</u> [t]



#### **Custom Safety Identification:**

- ☑ No Set-Up Fees
- ☑ No Minimums
- ☑ Unlimited Design Options
- ☑ Protected with Sign Muscle®
- ☑ Language Translations Available
- ☑ Proofs Upon Request



www.accuformNMC.com FL - 800.237.1001 RI - 800.453.2727